
Neomounts



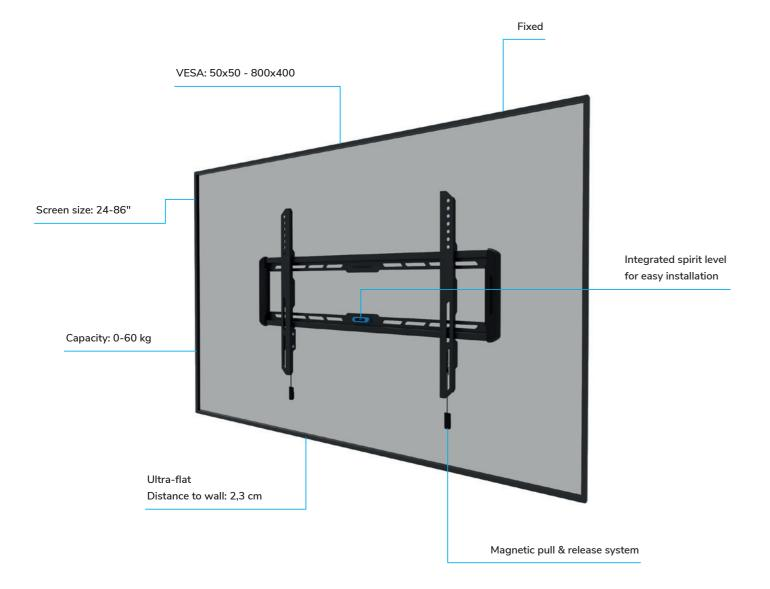









Range specification Fixed





- Screens up to 86" (VESA 50x50 800x400)
- Magnetic pull & release system for easy screen installation
- Ultra flat 2,3 cm profile
- Integrated spirit level for fast alignment



WL30-550BL12 Screen size: 24-65'

Screen size: 24-65" Capacity: 40 kg VESA: 50x50 - 200x200



WL30-550BL14

Screen size: 32-75" Capacity: 50 kg VESA: 100x100 - 400x400



WL30-550BL16

Screen size: 42-86" Capacity: 60 kg VESA: 100x100 - 600x400



WL30-550BL18

Screen size: 43-86" Capacity: 60 kg VESA: 100x100 - 800x400







- Screens up to 86" (VESA 75x75 800x400)
- Tilt function for optimal viewing position
- Integrated spirit level for fast alignment

- Flat 3,3 cm profile
- Magnetic pull & release system for easy screen installation



WL35-550BL12

Screen size: 24-65" Tilt 12° Capacity: 40 kg VESA: 75x75 - 200x200



WL35-550BL14

Screen size: 32-75" Tilt 12° Capacity: 50 kg VESA: 100x100 - 400x400



WL35-550BL16

Screen size: 42-86" Tilt 12° Capacity: 60 kg VESA: 100x100 - 600x400



WL35-550BL18

Screen size: 43-86"
Tilt 12°
Capacity: 60 kg
VESA: 100x100 - 800x400

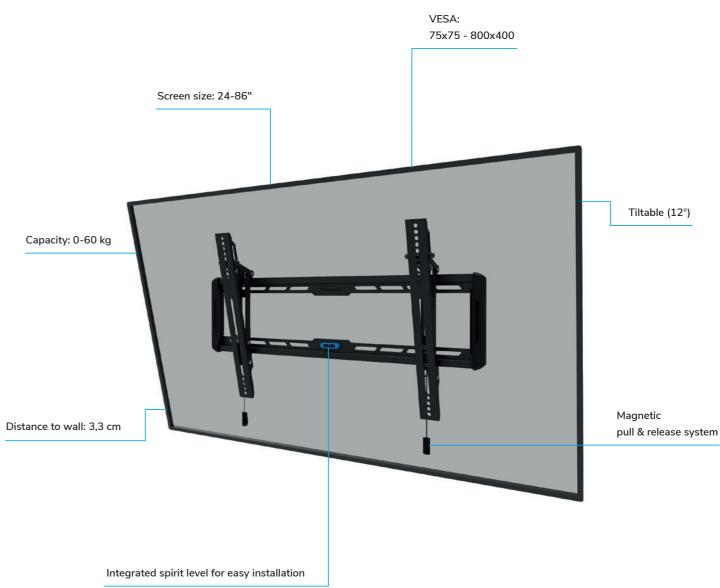








Range specification Tilt







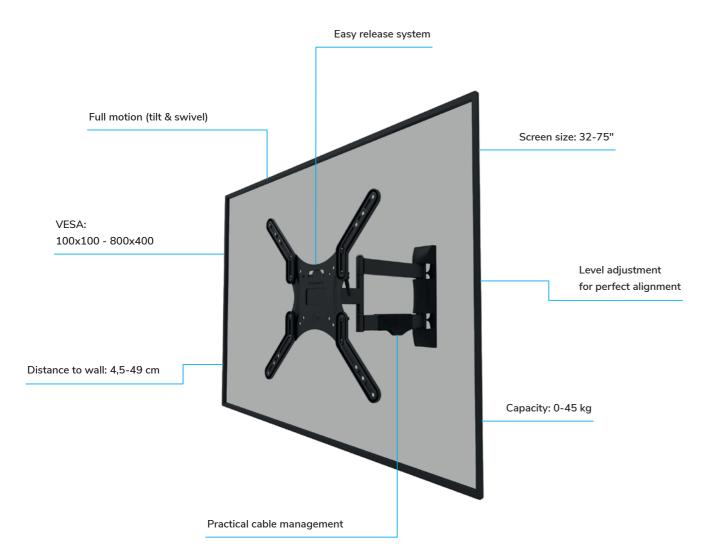








Range specification Full motion





- Screens up to 75" (VESA 100x100 800x400)
- Tilt and swivel function for optimal viewing position
- Level adjustment for perfect alignment

- Pull out system for flexible screen positioning
- Easy-release system for easy screen installation
- Practical cable management



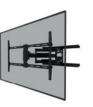
WL40-550BL12 Screen size: 32-55" Tilt: +12%-2°, swivel: 40° Capacity: 35 kg VESA: 100x100 - 200x200



WL40-550BL14 Screen size: 32-55" Tilt: +12%-2°, swivel: 40° Capacity: 35 kg VESA: 100x100 - 400x400



WL40-550BL16 Screen size: 40-65" Tilt: +12%-2°, swivel: +45%-45° Capacity: 40 kg VESA: 200x100 - 600x400



WL40-550BL18 Screen size: 43-75" Tilt: +15%-3°, swivel: 54° Capacity: 45 kg VESA: 200x100 - 800x400



WL40-540BL12 Screen size: 32-55" Tilt: +12%-2°, swivel: 30° Capacity: 35 kg VESA: 100x100 - 200x200



WL40-540BL14 Screen size: 32-55" Tilt: +12%-2°, swivel: 30° Capacity: 35 kg VESA: 100x100 - 400x400







- Screens up to 86" (VESA 50x50 800x400)
- Magnetic pull & release system for easy screen installation
- Height and level adjustment for perfect alignment
- Flat 3,3 cm profile
- Lockable brackets for extra security
- Magnetic spirit level and fixing template for quick installation



WL30S-850BL12 Screen size: 24-65" Capacity: 40 kg VESA: 50x50 - 200x200



WL30S-850BL14 Screen size: 32-75" Capacity: 50 kg VESA: 100x100 - 400x400



WL30S-850BL16 Screen size: 42-86" Capacity: 60 kg VESA: 100x100 - 600x400



WL30S-850BL18 Screen size: 43-86" Capacity: 60 kg VESA: 100x100 - 800x400

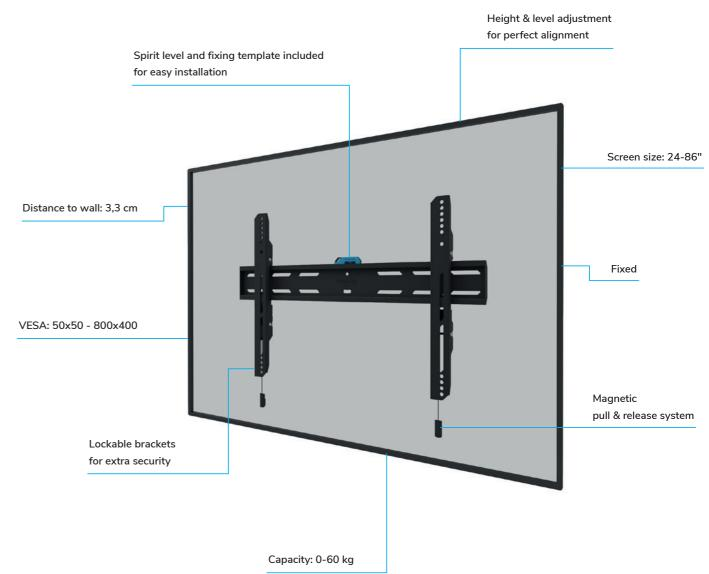








Range specification Fixed







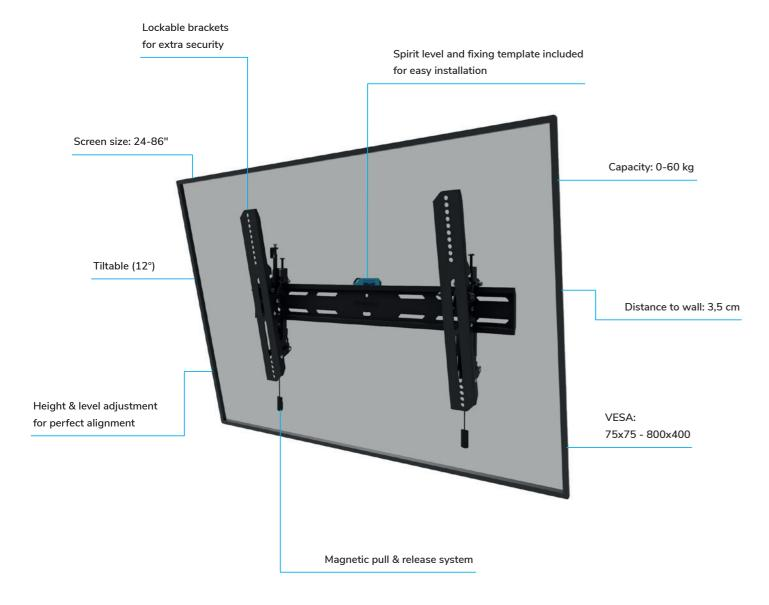








Range specification Tilt





- Screens up to 86" (VESA 75x75 800x400)
- Tilt function for optimal viewing position
- Magnetic pull & release system for easy screen installation
- Height and level adjustment for perfect alignment
- Flat 3,5 cm profile
- Lockable brackets for extra security
- Magnetic spirit level and fixing template for quick installation



WL35S-850BL12 Screen size: 24-65" Tilt: 12° Capacity: 40 kg VESA: 75x75 - 200x200



WL35S-850BL14 Screen size: 32-75" Tilt: 12° Capacity: 50 kg VESA: 100x100 - 400x400



WL35S-850BL16 Screen size: 42-86" Tilt: 12° Capacity: 60 kg VESA: 100x100 - 600x400




WL35S-850BL18 Screen size: 43-86" Tilt: 12° Capacity: 60 kg VESA: 100x100 - 800x400





LEVEL | 850 LEVEL | 850



- Screens up to 86" (VESA 100x100 800x400)
- Tilt and swivel function for optimal viewing position
- Level adjustment for perfect alignment
- Easy-release system for easy screen installation
- Pull out system for flexible screen positioning
- Practical steel cable management
- Magnetic spirit level and fixing template for quick installation



WL40S-850BL12 Screen size: 32-55" Tilt: +12%-2°, swivel: 60° Capacity: 40 kg

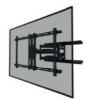
VESA: 100x100 - 200x200



WL40S-850BL14 Screen size: 32-65" Tilt: +12%-2°, swivel: 45° Capacity: 40 kg VESA: 100x100 - 400x400



WL40S-850BL16 Screen size: 40-70" Tilt: +12%-2°, swivel: +45%-45° Capacity: 45 kg VESA: 200x100 - 600x400



WL40S-850BL18 Screen size: 43-86" Tilt: +15%-3°, swivel: 35° Capacity: 60 kg VESA: 200x100 - 800x400



WL40S-840BL12 Screen size: 32-55" Tilt: +12%-2°, swivel: 30° Capacity: 40 kg

VESA: 100x100 - 200x200



WL40S-840BL14 Screen size: 32-65" Tilt: +12%-2°, swivel: 25° Capacity: 40 kg VESA: 100x100 - 400x400



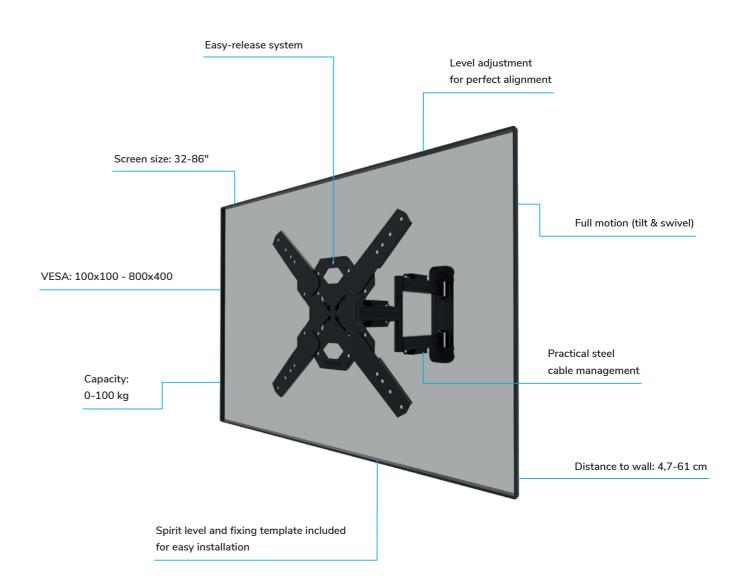








Range specification Full motion







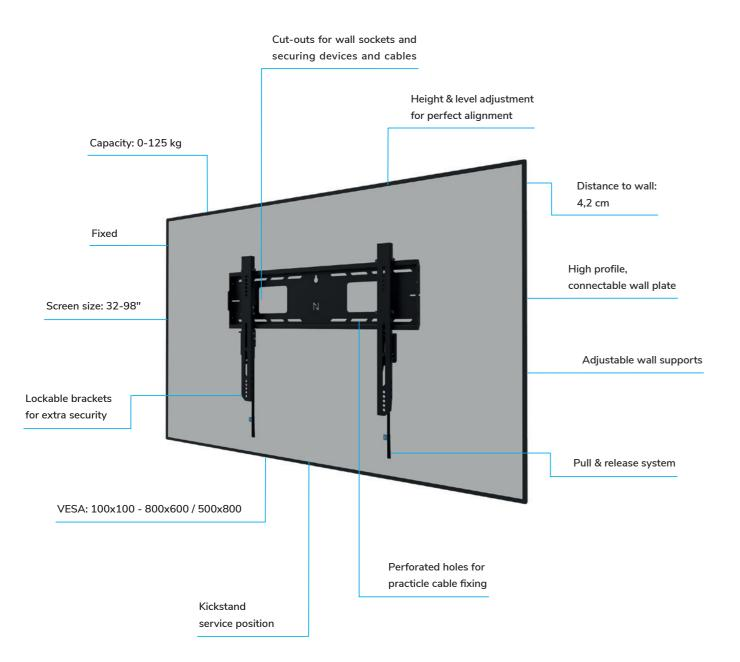








Range specification Fixed





- Screens up to 98" (VESA 100x100 800x600)
- Steel high profile heavy-duty wall plate
- Pull & release system for easy screen installation
- Level adjustment for perfect alignment
- Individual height adjustable brackets with cable storage
- Slim 4,2 cm profile
- Portrait model available (VESA 100x100 500x800)
- Mountable even on uneven wall surfaces
- Lockable brackets for extra security
- Kickstand service position for easy access
- Connectable wall plate for multiple screen mounting



WL30-750BL14 Screen size: 32-75" Capacity: 100 kg VESA: 100x100 - 400x400



WL30-750BL16 Screen size: 42-86" Capacity: 125 kg VESA: 100x100 - 600x400



WL30-750BL18 Screen size: 43-98" Capacity: 125 kg VESA: 100x100 - 800x600



WL30-750BL18P Screen size: 50-98", portrait Capacity: 100 kg VESA: 100x100 - 500x800




AWL05-750BL AV hardware rack Capacity: 10 kg For Apple-TV, mini-PC, NUC and more Suitable as backplate connector for multiple screen setup









- Screens up to 98" (VESA 100x100 800x600)
- Tilt function for optimal viewing position
- Steel high profile heavy-duty wall plate
- Pull & release system for easy screen installation
- Individual height adjustable brackets with cable storage
- Mountable even on uneven wall surfaces
- Level adjustment for perfect alignment
- Lockable brackets for extra security
- Tilt lock for safe installation
- Connectable wall plate for multiple screen mounting



WL35-750BL14 Screen size: 32-75" Tilt: +15%-15° Capacity: 100 kg VESA: 100x100 - 400x400



WL35-750BL16 Screen size: 42-86" Tilt: +15%-15° Capacity: 125 kg VESA: 100x100 - 600x400



WL35-750BL18 Screen size: 43-98" Tilt: +15%-15° Capacity: 125 kg VESA: 100x100 - 800x600



AWL05-750BL
AV hardware rack
Capacity: 10 kg
For Apple-TV, mini-PC, NUC and more
Suitable as backplate connector for
multiple screen setup



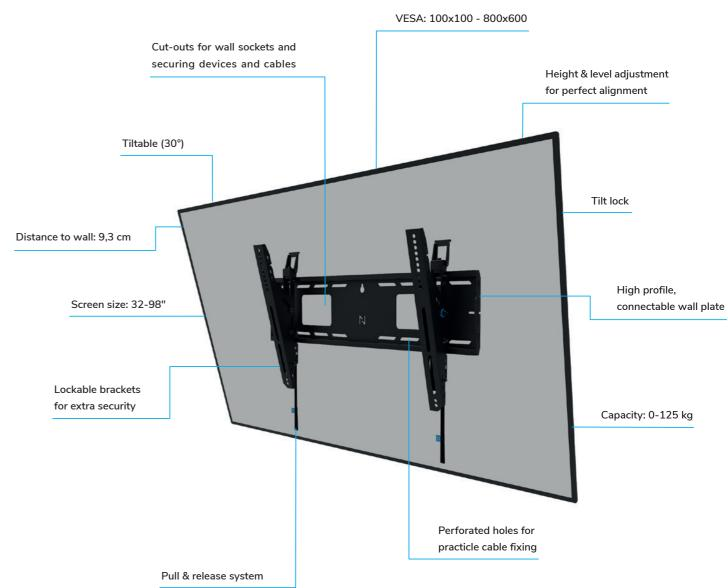








Range specification Tilt







Information & support

Neomounts offers the most comprehensive, up-to-date assortment of high-quality mounting solutions, according to the latest trends in the AV and IT market.

The products in the assortment of Neomounts are designed with an eye for detail, quality, value for money and ease of installation. Our mission is that you always experience the best viewing and working position, resulting in optimal posture and maximum comfort whilst using your screen.

With over 25 years of experience, Neomounts offers the best mounting solutions for you and your customers. The products are available worldwide through an extensive network of distributors and resellers in the Office, IT and AV channels.

We offer the best support for your business with:

- > Local sales support
- > Special bid price support for large projects
- > Demo units
- > Fast delivery
- > 5 year warranty

We rise by lifting others

www.neomounts.com





Neomounts is part of the Global Mounts Group; a partnership of Neomounts and B-Tech AV Mounts with the most extensive portfolio and worldwide distribution.

